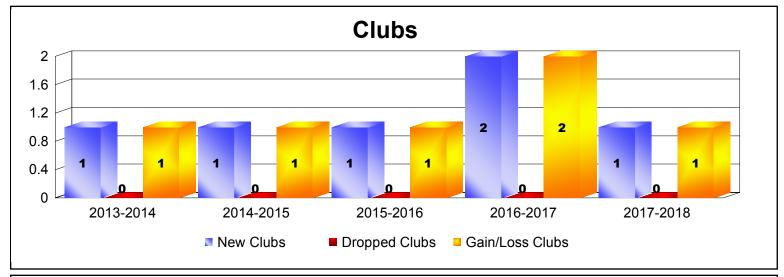
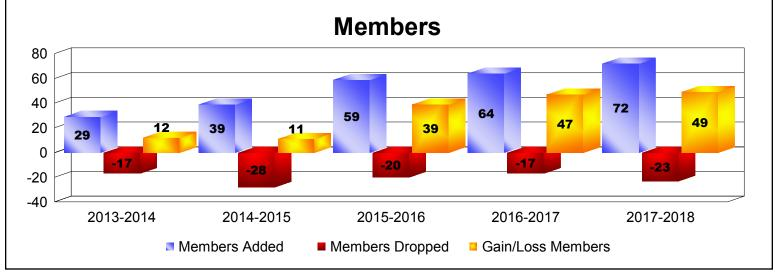
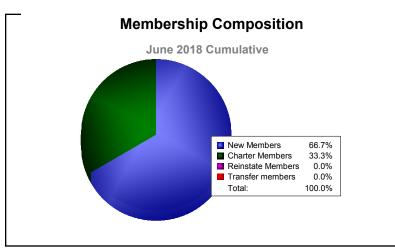
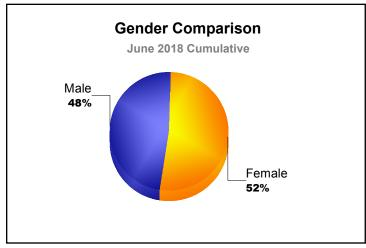
District 134 As of June 2018 Cumulative

Year	New Clubs	Dropped Clubs	Gain/ Loss Clubs	New Members	Charter Members	Reinstate Members	Transfer Members	Total Member Added	Total Members Dropped	Gain/ Loss Members
2013-2014	1	0	1	9	20	0	0	29	-17	12
2014-2015	1	0	1	19	20	0	0	39	-28	11
2015-2016	1	0	1	36	20	1	2	59	-20	39
2016-2017	2	0	2	24	40	0	0	64	-17	47
2017-2018	1	0	1	48	24	0	0	72	-23	49
Average	1	0	1	27	25	0	0	53	-21	32









MBR0065 Page 1 of 1 8/27/2018 9:26:38AM